




STRATEGIC PLAN

2020-2023









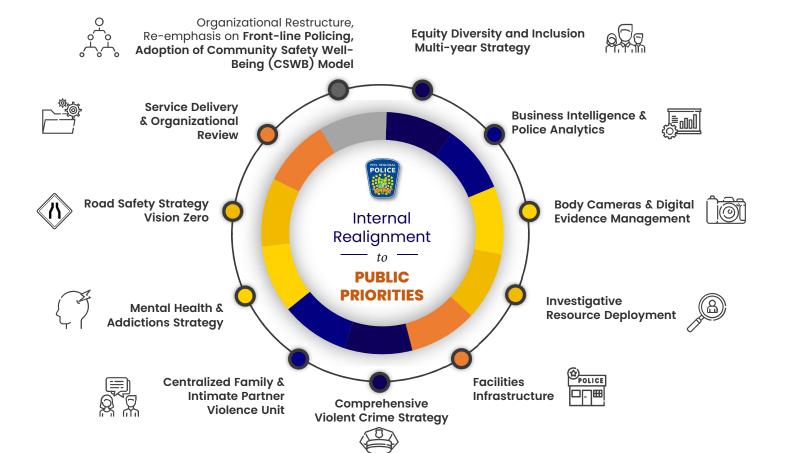






ACCOMPLISHMENTS







COMMUNITY SAFETY & WELL-BEING



ALIGNING PRIORITIES
with the
COMMUNITY

AREAS of FOCUS





PEEL REGIONAL POLICE



MENTAL HEALTH & ADDICTIONS













MENTAL HEALTH & ADDICTIONS



VIOLENT CRIME



PRIORITY POPULATIONS



ROAD SAFETY



MENTAL HEALTH & ADDICTIONS









Resolution

Council Resolution

July 2020



8 Officers

on MCRRT

Focus on:

De-Escalation

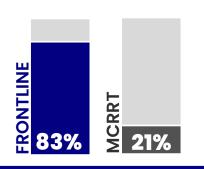


De-Criminalization



Zero Harm

Apprehension Rate



Less **Apprehensions**Less **Time at Hospital**

Mental Health Calls

31%

Call Increase

From 2015-2019

62%

of Calls

MCRRT **NOT** Attending



VIOLENT CRIME

2020



16



Car Jackings



Homicide Victims



Shootings



Firearms Seized

174



Stabbing Victims



Investigative **Rounds Fired**

INCIDENT RESPONSE

Gun & Gang Intelligence **Enforcement Team**

Joint Forces Operations

> Violence Reduction Strategy

Gang

SOCIAL DEVELOPMENT

Youth & Community Engagement

Mentoring

RISK INTERVENTION

Gang-Related Intervention Team

> Offender Management Liaison

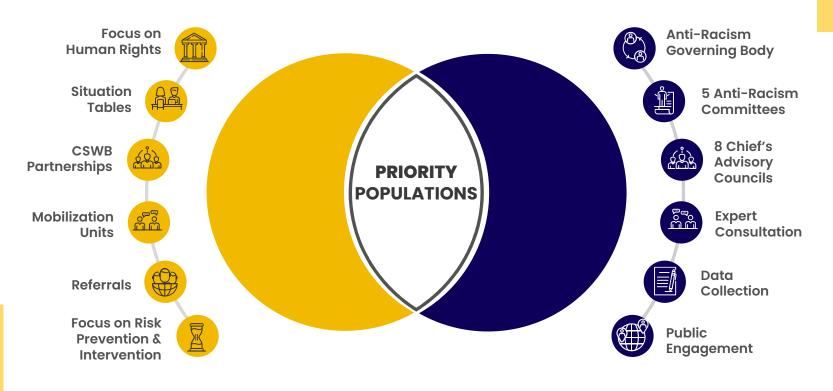
PREVENTION

Young Men's **Empowerment Programs Industry Education**

Programming



COMMITMENT & ACCOUNTABILITY

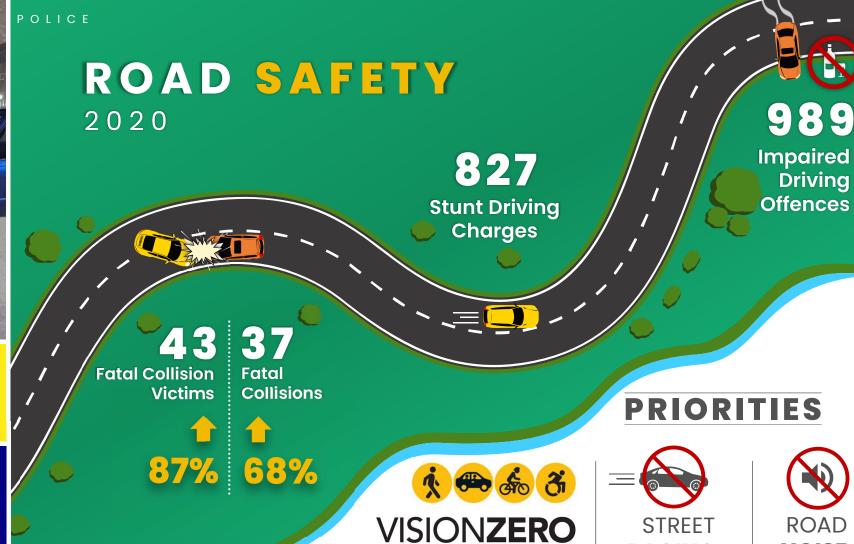








16 **OFFICERS REALLOCATED TO REGIONAL ROAD SAFETY SERVICES**



STREET

RACING

ROAD

NOISE

WORKLOAD TRENDS

FRONTLINE SERVICE TIME 2015 to 2019

PRIORITY 1'S

+53%

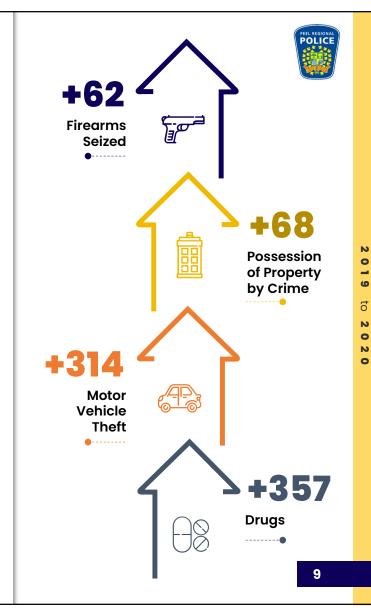
ALL CALLS

+17%



Priority 1's: (examples)

Intimate Partner Dispute
Impaired Driver
Robbery
Shooting/Weapon
Vehicle Collision with Injury
Medical Assist





GROWTH

2020-2021



3473







MONTREAL* 221.2



VANCOUVER 195.6

EDMONTON 182.6

TORONTO **162.0**

CALGARY* 159.5

LONDON 146.8

YORK **145.0**

PEEL* 144.5

141.8

DURHAM 132.0

WATERLOO **130.7**

123.8

247 OFFICERS

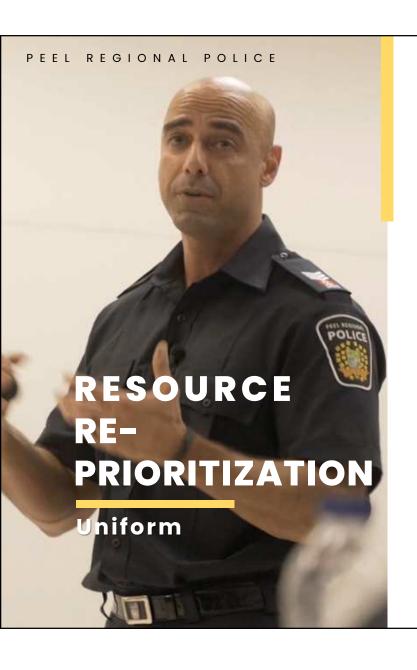
REQUIRED TO MATCH
TORONTO POLICE SERVICE

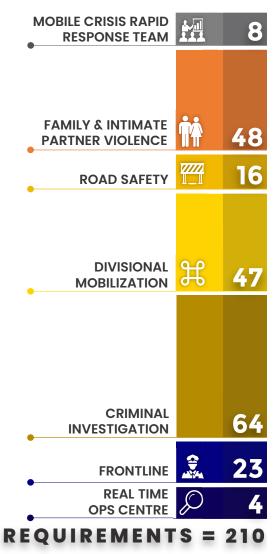
211 OFFICERS

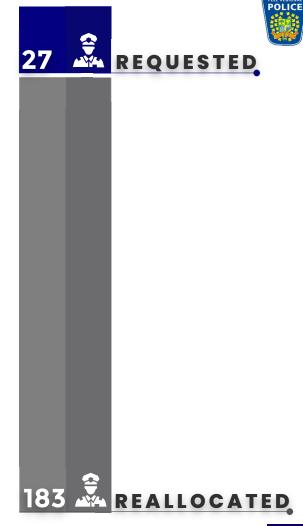
REQUIRED TO MATCH

CALGARY POLICE SERVICE

П











EFFICIENCIES REVIEW

OPERATIONAL

3 service wide reviews to identify changes to **maximize** service delivery of **key priorities**.



Civilian positions redirected to higher priorities.

9 in 2020 **- \$800K 21** in 2021 **- \$1.9M**

FINANCIAL

Annual line-by-line Operating and Capital **Budget Review**.



PEEL REGIONAL POLICE

2021 BUDGET





\$462.5M

3.75%

2.9%

Budget

or \$16.7M **Increase**

Net Tax Levy

68.3% \$11.4M



SALARIES & BENEFITS

\$15.7M

ONGOING

GRANT FUNDING

\$1.2M

ONE-TIME

GRANT FUNDING



2021 BUDGET

RISKS





GRANT Funding

Province reviewing Court Security and Prisoner Transportation funding program.






Funding from Region/Province
Draw from Working Funds Reserve

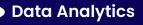
16



INNOVATION AS AN INVESTMENT









Digital Evidence Management/ Body Worn Cameras



Public Safety Broadband Network /LTE



Digital Innovation Roadmap



Real Time Operations



Mobile & Digital
Officer
Technology



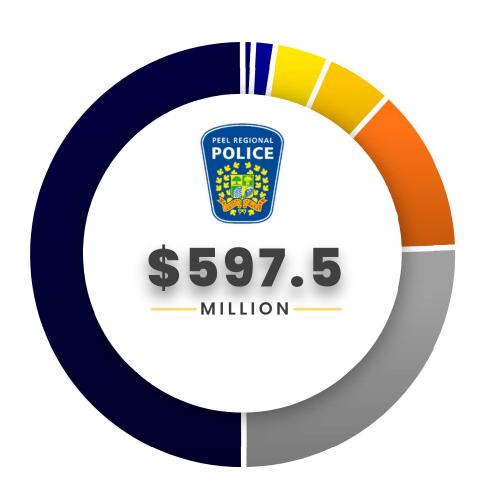
NG911 / Computer Aided Dispatch



Automation of Processes

10-YEAR CAPITAL PLAN

2021-2030

















2021 BUDGET

SUMMARY







Mobile Crisis Rapid Response Team

Dedicated Family & Intimate Partner Violence Response





Focus on
Priority
Populations

Focus on Road Safety/ Vision Zero





