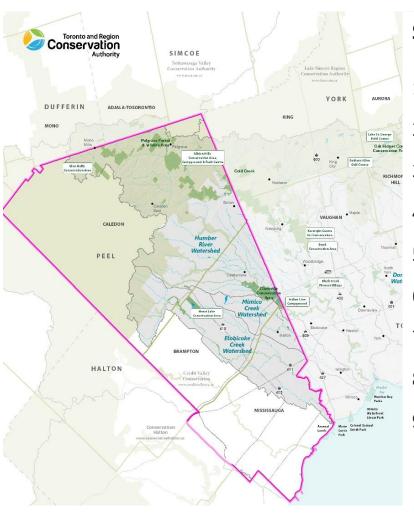
2019 Budget Highlights

Peel Region Council

Presented by: John MacKenzie, M.Sc.(PI) MCIP, RPP
Chief Executive Officer



Toronto and Region Conservation Authority



SERVICE AREAS

- 1. Watershed Studies and Strategies
- 2. Water Risk Management
- 3. Regional Biodiversity
- 4. Greenspace Securement and Management
- 5. Tourism and Recreation
- 6. Planning and Development Review
- 7. Education and Outreach
- 8. Sustainable Communities
- 9. Corporate Services

TRCA Transformation

OUR VISION

The quality of life on Earth is being created in rapidly expanding city regions. Our vision is for a new kind of community—The Living City—where human settlement can flourish forever as part of nature's beauty and diversity.

OUR MISSION

To protect, conserve and restore natural resources and develop resilient communities through education, the application of science, community engagement, service excellence and collaboration with our partners.

OUR CORE VALUES

INTEGRITY

We are honest, ethical, and professional.

COLLABORATION

We achieve shared goals through a solution-oriented approach.

ACCOUNTABILITY

We are responsible for our actions, behaviours and results.

RESPECT

We are equitable, fair and respectful while recognizing individual contributions and diversity.

EXCELLENCE

We maintain a high standard of performance and customer service, consistently striving to improve and produce quality work.

Watershed 2019

\$4,975,100 44 Projects

Outputs

- Increased coverage of real-time flood warning network
- Expand TRCA's 2D modelling coverage within the Spring Creek sub-watershed
- 4 studies in support of the Region of Peel's Municipal Comprehensive Review
- Ongoing Citizen Science activities
- 64 long-term terrestrial monitoring plots to monitor trends in birds, amphibians and vegetation
- 10 water quality monitoring sites
- 9 West Nile virus surveillance sites
- Organize and deliver 10 events and engage 500 participants in community based restoration initiatives
- Engage 8,300 students through Watershed on Wheels, Aquatic Plant Planting and Yellow Fish Road Programs
- 2,800 participants engaged in curriculum linked programs at language centers
- 55 PAIE participants accessing the program

Outcomes



Climate 2019

\$7,092,000 29 Projects

Outputs

- 559 infrastructure hazard site inspections
- 22 m of valley and shoreline protected at Peel Village Golf Course Sanitary Infrastructure Project
- Implementing Peel's 4 Sustainable Neighborhood Action Programs: Bramalea, West Bolton, Burnhamthorpe, County Court
- Organize and deliver 7 community planting and habitat events and workshops for residents
- Engage 90 participants through resident/homeowner workshops encouraging them to take action for community led climate change adaptation initiatives
- Increased delivery of GHG emissions reduction programs to PPG network

Outcomes



Infrastructure 2019

\$4,672,400 11 Projects

Outputs

- Reconditioning over 2 km of secondary trail at Claireville CA
- Continue user counts at 8 TRCA greenspace sites
- Inspect condition of and mitigate hazards for additional 800 ha of TRCA greenspace and 32 km of TRCA trails
- Complete road improvements at Claireville CA
- Complete the detailed design, removal and construction of the Albion Hills Field Centre loading dock
- Complete design and procurement of site security improvements at Heart Lake CA
- Complete conditions assessments and continuity reserve plans for Indian Line Campground, Albion Hills Field Centre and CA, Heart Lake CA, and Glen Haffy CA



Watershed Studies and Strategies 🐠 🕸



Highlights

Accessible online platform for Watershed Report Cards

Standard climate dataset for watershed planning

Green Natural Infrastructure Strategy -Heat Vulnerability Mapping

- 6 research projects in-progress
- knowledge sharing events (2019 Target: 6)
- Watershed Report Cards 4 (completed in 2018)



Water Risk Management @ @ 3

Highlights

Bolton Ice Jam Study

Bolton Berm Detailed Design

Peel Village Golf Course Sanitary Infrastructure Protection Project

Derry Greenway Sanitary Encasement

- real-time rain and stream gauges
- 8 remote rain and stream gauges monitoring stations
- water quality and groundwater monitoring sites
- erosion and infrastructure hazard site inspections
 (2019 Target: 624)





Highlights	150	meters of stream restoration (planned)
Jefferson, Jordan and Jayfield Parks Natural Channel Project	11	hectares of wetland, meadow and forest restoration (planned)
Palgrave (Reddington) Wetland and Valley Restoration Projects	99	regional biodiversity monitoring sites
King's Park Wetland and Stream	155,908	plants supplied
Restoration	1,535	ash trees removed (2019 Target: 5,000)



Greenspace Securement and Management @ @ @



Highlights

TRCA Regional Trail Strategy

Albion Hills Pedestrian / Maintenance **Vehicle Crossing**

Claireville Management Plan- Public Use Analysis

0.82	hectares acquired (201)	9 Target: 3)
------	-------------------------	--------------

34,000 recorded users at 8

greenspace sites (2019 Target:

100,000)

kilograms of waste removed 1,600

as a result of 6 work orders

600 hectares of greenspace

inspected and hazards

mitigated (2019 Target: 1,400)



Tourism and Recreation

Highlights

New Events: Brampton Kite Festival, Trail Fix Relay

Bolton Camp Multi-Use Trail Project

Energy efficient upgrades at Indian Line Campground and Glen Haffy Conservation Area

45,032	attendance at Peel Region
	parks (2019 Target: 340,000)

9 commercial filming productions

partner events (planned)

6,000 approximate attendance at Peel Children's Water Festival



Highlights

Peel East-West Diversion Sewer

Employment lands in Caledon

Downtown Brampton Redevelopment

Comprehensive regulation mapping

Development Planning

- 79 development planning applications opened
- 52 Ontario Reg. 166/06 permits issued

Infrastructure Planning

- **21** infrastructure planning applications opened
- 21 Ontario Reg. 166/06 permits issued



Education and Outreach

Highlights

Nikibii Dawadinna Giigwag employment training program at Bolton Camp

Living Rivers - Changing Currents program

GIRLS CAN TOO at Bolton Camp

336	participating classes (2019 Target: 615)
8,531	students participating (2019 Target: 19,698)
298	multicultural connections program participants (2019 Target: 2,800)
29	teachers participating in professional development (2019 Target: 170)
24	school grants awarded (2019 Target: 20)



Sustainable Communities



Highlights	47	community events (2019 Target: 116)		
New Bramalea SNAP	15	community retrofits (2019 Target: 542)		
Partners in Project Green's <i>Strategic Refresh 2019-2023</i>	25	formal Partners in Project		
Researching the thermal impacts of		Green business members (2019 Target: 35)		
stormwater ponds on aquatic life	8	new technologies being tested		



Corporate Services

Highlights

Head office demolition and site preparation

Electrical infrastructure upgrades at Glen Haffy Conservation Area

Heart Lake Conservation Area - New Watermain Installation Project

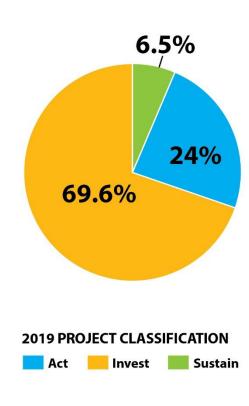
1,190	migrated from Lotus Notes to Microsoft Office 365
337	total inventory of assets in Peel Region
4	conditions assessments and

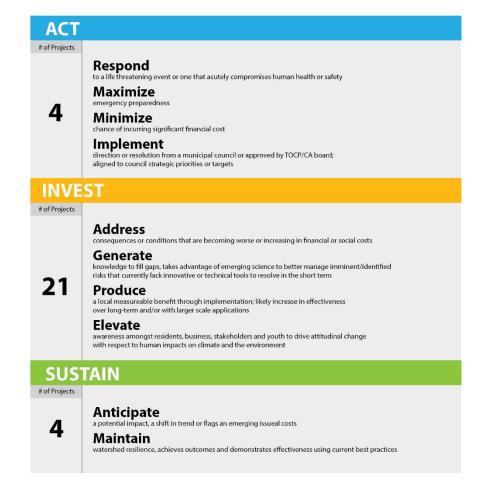
continuity reserve plans

planned for Conservation



2019 Climate Risk Methodology





Peel Climate Change Performance Measurement Consultant

Project Scope:

 Development of logic models, theory of change and key performance indicators for Peel Climate Change funded initiatives within TRCA and Credit Valley Conservation.

Key Stakeholders:

- Region of Peel
- Toronto and Region Conservation Authority
- Credit Valley Conservation Authority

Peel Climate Change KPI's		Timeframe											
RFP#10009527	April-19	May-19	June-19	July-19	Aug-19	Sept-19	Oct-19	Nov-19	Dec-19	Jan-20	Feb-20	March-20	April-20
RFP Award and Agreement Execution													
Phase 1	4												
Phase 2													
Phase 3													
Phase 4													
Agreement End Date		·			·		·	·		·	·	·	

3-Year Forecast from 2019 Budget

Peel Portion (\$000)	2019 Budget	2020 Forecast	2021 Forecast	2022 Forecast
General Levy	1,917	1,980	2,045	2,112
	3.3%	3.3%	3.3%	3.3%
Special Levy	16,689	17,106	17,550	18,013
	4.8%	2.5%	2.6%	2.6%
C. I. Talail	18,606	19,086	19,595	20,125
Sub-Total	4.6%	2.6%	2.7%	2.7%
One-Time Special Levy: EAB	50	25	50	25
TOTAL	18,656	19,111	19,645	20,150
TOTAL	-8.9%	2.4%	2.8%	2.6%

2020 Provincial Funding Impact

Grant Program	2020 Forecast Gross Eligible Expenditures	2020 Forecast Provincial Funding	2020 Revised Forecast Provincial Funding	Peel's Portion of Change in 2020 Forecast Provincial Funding	Type of Provincial Change
	(\$000's)	(\$000's)	(\$000's)	(\$000's)	
MNRF S.39	5,700	744	400	42	Funding Reduction

Revised 3-Year Forecast

Peel Portion (\$000)	2019 Budget	2020 Forecast	2021 Forecast	2022 Forecast
General Levy	1,917	1,980	2,045	2,112
	3.3%	3.3%	3.3%	3.3%
Special Levy	16,689	17,097	17,541	18,004
	4.8%	2.4%	2.6%	2.6%
Culo Tatal	18,606	19,077	19,587	20,116
Sub-Total	4.6%	2.5%	2.7%	2.7%
One-Time Special Levy: EAB	50	25	50	25
TOTAL	18,656	19,102	19,637	20,141
TOTAL	-8.9%	2.4%	2.8%	2.6%

Reduction Required to Achieve Peel's 2020 Target

Peel Portion (\$000)	2019 Budget	2020 Forecast	2020 Peel Target		n to Meet get %
General Levy	1,917	1,980	-	-	-
General Levy		3.3%	-	-	-
Special Levy	16,689	17,097	-	-	-
		2.4%	-	-	-
Sub Total	18,606	19,077	-	-	-
Sub-Total		2.5%	-	-	-
One-Time Special Levy: EAB	50	25	-	-	-
TOTAL	18,656	19,102	-	-	-
		2.4%	2.6%	-	-

Risks to Outcomes in Achieving 2020 Target

- Proposed changes to the Conservation Authorities (CA) Act and regulations may require adjustments to Memorandums of Understanding (MOUs) or Service Level Agreements (SLAs).
- Any services not deemed to be core may need to be captured in updated MOUs and SLAs with Peel and lower tier municipal partners

Thank You

Questions / Comments?

